A Self-Learning Resource From MSU Extension

MOD EXC MONTANA STATE UNIVERSITY EXTENSION MontGuide

MT200002AG Revised 6/17

OXEYE DAISY (LEUCANTHEMUM VULGARE LAM.),

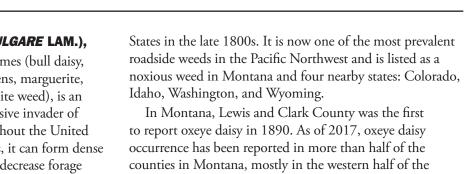
also known by a number of common names (bull daisy, button daisy, dog daisy, field daisy, goldens, marguerite, midsummer daisy, moon flower, and white weed), is an invasive weed that has become an aggressive invader of pastures, meadows and roadsides throughout the United States. In western pastures and meadows, it can form dense stands that replace other vegetation and decrease forage production and plant diversity. Because of the plant's beauty and showiness, conscientious management is often neglected. Its spread is exacerbated by large herbivores that avoid it and feed instead on grasses. A land manager's ability to correctly identify oxeye daisy and understand the plant's life cycle and growth requirements is important in selecting management strategies that effectively suppress oxeye daisy populations and promote healthy desired vegetation.

Origin and distribution

Oxeye daisy, native to Europe, was introduced to North America both intentionally as an ornamental and

accidentally as a contaminant of imported hay and grain seeds. It escaped from agricultural lands and spread quite readily. Oxeye daisy is currently found in every state of the U.S. It is common in the Northeast and the Great Plains, and less common in the South. Oxeye daisy appeared in the northwestern United

FIGURE 1. Counties in Montana where oxeye daisy has been reported. (Compiled from records in INVADERS Database System and EDDMapS West.)



Identification, Biology, and

This MontGuide describes oxeye daisy biological and ecological characteristics. It also provides mechanical, cultural, and chemical management options to

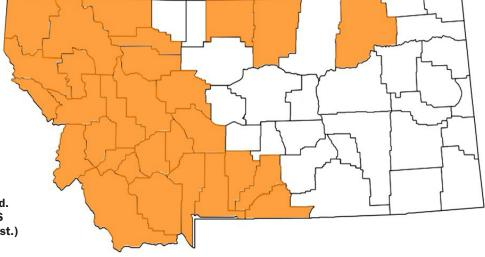
Integrated Management

By Jane Mangold¹, Roger Sheley², and Melissa Brown³

Oxeye Daisy:

control this species.

state (Figure 1). Typically invading upland pastures and meadows, oxeye daisy is also a problem along roadsides, railway embankments, waterways, abandoned croplands, waste areas, woodlands, gardens, lawns, and rangelands in Montana. Oxeye daisy grows in a wide range of soil textures and tends to be more abundant on poorer soils. This weed may have a low tolerance for shading by other vegetation since it is seldom noticed in ungrazed or lightly grazed grasslands.



¹ MSU Extension Invasive Plant Specialist; ² former Extension Weed Specialist; ³ former Center for Invasive Plant Management Communications Coordinator

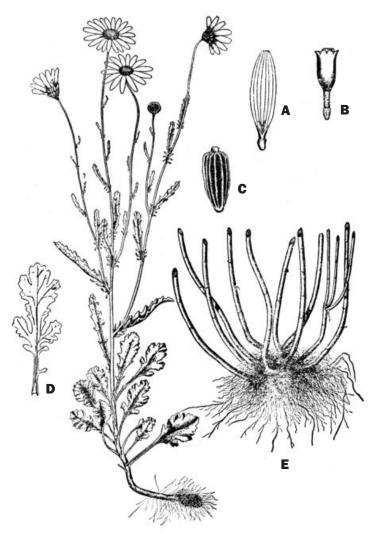


FIGURE 2. Oxeye daisy plant with ray flower (A), disc flower (B), seed (C), lower leaf detail (D), and rootstalk (E).

Identification and biology

Oxeye daisy is a member of the Asteraceae family, the same family as sunflower *(Helianthus annuus)*. Oxeye daisy looks like a typical daisy, and could be mistaken for other ornamental daisies (see below). Flower heads are borne individually on the tops of long slender stems. Flowers are 1.5 to 2 inches across with yellow centers from which 20 to 30 white petals radiate (Figure 2). The petals are slightly notched at the tip (Figure 2a). Stems grow one to three feet

Oxeye Daisy Look-a-likes

Scentless chamomile (*Anthemis arvensis*) and Shasta daisy (*Leucanthemum x superbum*) look very similar to oxeye daisy. However, chamomile is an annual plant with smaller flowers and much more finely dissected leaves. Scentless chamomile is also non-native and may be invasive in some areas. Shasta daisy, a non-native ornamental plant, usually grows 6 to 12 inches taller than oxeye daisy, has larger flower heads, and basal leaves are not as and may have toothed edges (margins).

tall and are smooth, frequently grooved, and sometimes branch near the top. Leaves are smooth, dark green and often glossy, progressively decreasing in size upward on the stem. Basal and lower leaves are lance-shaped and lobed and **petioles** may be as long as the leaves. The upper leaves are alternately arranged, narrow, and often clasp the stem. Seeds are brown to black and ½6 of an inch long with 8 to 10 white ridges down the side (Figure 2c). The plant has shallow, branched **rhizomes** and strong **adventitious roots**. When crushed, the plant has an unpleasant odor.

How does oxeye daisy grow?

Oxeye daisy is a perennial plant that reproduces primarily by seed, although underground stems, or rhizomes, contribute to the plant's propagation. The plant is a prolific seed producer; each flower may produce 100 to 250 seeds. Smaller plants typically produce 1300 to 1400 seeds, but a single, healthy, robust plant may produce up to 26,000 seeds. Germination occurs throughout the growing season, but most new seedlings emerge when conditions are favorable in the spring. Rhizomes develop when seedlings are at the sixth-leaf stage. Stems may emerge from rhizome buds in April or May. Mature plants flower in June through August. Seeds typically mature in August and may be viable as soon as 10 days after the flower blossoms. Seeds are dispersed close to the parent plant. Seeds that do not germinate in the spring may remain viable in the soil for many years. One study found 82 percent of seeds were viable after six years and one percent were still viable after 39 years. After seed set, plants die back to the ground under drought conditions, but rosettes can grow from rhizomes when fall moisture and temperature conditions are favorable.

Impacts

The full extent of ecological, environmental, economical, and sociological impacts of oxeye daisy are not well documented. The greatest impact of oxeye daisy is on forage production of infested pastures and meadows. Because cattle avoid grazing oxeye daisy, carrying capacity of heavily infested pastures is reduced when cattle are the primary grazers. Dense stands of oxeye daisy can decrease plant diversity and increase the amount of bare soil in an area. In cultivated areas, oxeye daisy serves as a host and reservoir for several species of gall-forming nematodes that feed on crops.

Integrated management

Because oxeye daisy is such a showy, pretty plant, proper management is often neglected. Education and awareness, prevention practices, and a combination of control methods are important components of an effective management approach.

As with other weeds, preventing establishment and minimizing spread is critical. Practices such as prescribed grazing and nutrient management will help encourage

TABLE 1. Examples of herbicides that can be used to manage oxeye daisy. Consult herbicide labels for additional rate, application, and safety information. Additional information can be found at http://www.greenbook.net.

Herbicide Active Ingredient Trade Name	Product per acre	Timing
Aminopyralid Milestone	4 to 6 ounces	Prebud
Aminopyralid + 2,4-D ForeFront R&P	2 to 2.5 pints	Rosette to early flower
Metsulfuron Escort/Cimarron	0.5 to 1 ounce	Rosette to early flower
Picloram Tordon 22K/Picloram22	1.5 pints or 1.5 pints + 1 quart 2,4-D	Rosette to early flower
<i>Glyphosate</i> Many trade names	1 to 2 quarts	Use as part of a revegetation program
Clopyralid Transline	⅔ to 1 pint (weak control)	Young, actively growing plants
Clopyralid + 2,4-D Curtail	64 ounces (weak control)	Young, actively growing plants

competitive desired plants, improve control efforts, and reduce the establishment and spread of oxeye daisy. It is important to minimize the amount of bare soil exposed by farming, haying practices or livestock grazing, and avoid transporting weed seeds from infested sites to uninfested sites. Oxeye daisy is sometimes an ingredient in wildflower seed mixes, so consumers should read labels carefully.

Once oxeye daisy is established, persistent mowing, chemical applications, and prescribed grazing can effectively control populations. Integrating various techniques will give the best control. Because oxeye daisy seeds remain viable in the seedbank for many years, persistent treatment and preventing seed production over many years is necessary.

Two management methods, prescribed burning and biological control, are not feasible options for oxeye daisy. *Prescribed burning* is not recommended for controlling oxeye daisy as fire may increase vulnerability of a site to invasion by exposing bare mineral soil. *Biological control agents* are not currently available in North America for managing oxeye daisy.

Mowing may reduce oxeye daisy seed production if plants are mowed as soon as flower buds appear. Mowing may have to be repeated during a long growing season because mowing may stimulate shoot production and subsequent flowering. Mowing can be combined with nutrient treatment if used on pastures infested with oxeye daisy. Mowing may improve herbicide contact with rosettes. Haying may favor oxeye daisy.

Hand pulling and grubbing (i.e. digging up roots) may be practical for controlling small populations of oxeye daisy. Root systems are shallow and the plant can be dug up and removed. Hand removal should be continued for several years because remaining roots may sprout and seedlings will continue to emerge from the soil seedbank. *Tilling* destroys the shallow root system of oxeye daisy, thus it is not normally a problem in cultivated crop fields. It is possible to spread root fragments and seeds within and between crop fields, so cleaning tillage equipment is very important. However, cultivating is not possible in many pastures, rangelands and roadside areas.

Grazing, depending on how it is applied, can either exacerbate or suppress oxeye daisy invasions. Horses, sheep, and goats will readily graze oxeye daisy, but cattle and pigs avoid it. Prescribed grazing management using multiple livestock species can be timed to maintain the vigor of rangeland plants and reduce oxeye daisy establishment and spread. Effective grazing programs for oxeye daisy suppression include short-duration, high-intensity grazing with cattle prior to flower production, followed by grazing with goats or sheep to consume remaining oxeye daisy plants.

Where oxeye daisy is already a major member of the plant community, it may increase with continuous cattle grazing because the plants are typically avoided by cattle. However, cattle can suppress oxeye daisy if properly managed. In a study conducted at Montana State University, intensive grazing with cattle over a two-year period reduced oxeye daisy seeds in the soil seedbank and decreased densities of oxeye daisy seedlings and rosettes. However, there was no difference in mature stem density two years following intensive cattle grazing. In the same study, grazing with sheep or goats reduced dominance of oxeye daisy. Oxeye daisy stem density increased in non-grazed and grazed areas over two years, but rosette density decreased in areas grazed by sheep and goats. Grazing should be carefully monitored to prevent damage to desirable vegetation. An adequate canopy of grass (at least 50 percent) needs to be maintained to shade oxeye daisy and prevent it from becoming well-established.

Chemicals can be used to manage oxeye daisy on range, wildland, and pasture sites. Several herbicides, including aminopyralid, aminopyralid + 2,4-D, metsulfuron, or picloram provide effective oxeye daisy control. Application rates and timing of application are shown in Table 1. Oxeye daisy is moderately resistant to some 2,4-D-based herbicides except at high rates (five pounds active ingredient per acre). In a study conducted in Montana, metsulfuron and aminopyralid provided 97–100% control at application rates of 0.5 and 4 ounces per acre, respectively. Label information for all herbicides should be carefully followed not only for application restrictions but also for restrictions that apply to grazing and harvest of forage after application.

Oxeye daisy is not highly competitive and reinvasion following herbicide treatment may be slowed or prevented by establishing and maintaining a healthy desirable plant community. For example, combining herbicides with fertilization in pastures may be an effective strategy. In Washington, applications of picloram at 0.5 pints per acre or 2,4-D at two quarts per acre were followed by application of nitrogen fertilizer (ammonium nitrate-sulfate) at 0, 40, 80, and 160 pounds per acre across herbicide treated areas. Nitrogen fertilizer alone decreased oxeye daisy cover almost the same as herbicide treatments. Results showed that 80 pounds of nitrogen per acre alone was the most costeffective treatment after seven years.

Glossary

Adventitious root – Root that grows from somewhere other than the primary root; for example, roots that arise from stems or leaves.

Perennial – A plant that lives for more than two years.

Petiole – A stalk of a leaf that attaches to the stem.

Rhizome – A horizontal stem that is usually found underground, often sending out roots and shoots from its nodes.

Note: Information in this document is provided for educational purposes only. Reference to commercial products or trade names does not imply endorsement by MSU Extension. Common chemical and trade names are used in this publication for clarity. Inclusion of a common chemical or trade name does not imply endorsement of that particular product or brand of herbicide and exclusion does not imply non-approval. This publication is not intended to replace the product label.

Oxeye Daisy Uses and Lore

A beautiful flower long admired by gardeners, song-writers, and poets, oxeye daisy also has uses for culinary purposes and home remedies.

- Young leaves may be enjoyed in a salad.
- In the early 19th century, fresh flowers were used to destroy or drive away fleas.
- Infusions are still prescribed for antispasmodic, diuretic, and tonic principles, mainly in the treatment of asthma, whooping cough, and nervous excitability, and as a lotion for ulcers and sores.



To order additional publications, please contact your county or reservation MSU Extension office, visit our online catalog at https://store.msuextension.org/ or e-mail orderpubs@montana.edu

Copyright © 2017 MSU Extension

We encourage the use of this document for nonprofit educational purposes. This document may be reprinted for nonprofit educational purposes if no endorsement of a commercial product, service or company is stated or implied, and if appropriate credit is given to the author and MSU Extension. To use these documents in electronic formats, permission must be sought from the Extension Communications Coordinator, 135 Culbertson Hall, Montana State University, Bozeman MT 59717; E-mail: publications@montana.edu

The U.S. Department of Agriculture (USDA), Montana State University and Montana State University Extension prohibit discrimination in all of their programs and activities on the basis of race, color, national origin, gender, religion, age, disability, political beliefs, sexual orientation, and marital and family status. Issued in furtherance of cooperative extension work in agriculture and home economics, acts of May 8 and June 30, 1914, in cooperation with the U.S. Department of Agriculture, Jeff Bader, Director, Montana State University Extension, Bozeman, MT 59717.





File under: Agriculture and Natural Resources (Weeds) Revised June 2017 0617SA